UNITED STATES SECURITIES AND EXCHANGE COMMISSION Washington, D.C. 20549

FORM 10-Q

[X] QUARTERLY REPORT UNDER SECTION 13 OR 15(d) OF THE SECURITIES EXCHANGE ACT OF 1934

For the quarterly period ended March 31, 2014

[] TRANSITION REPORT UNDER SECTION 13 OR 15 (d) OF THE EXCHANGE ACT

For the transition period from ______ to _____

<u>000-54416</u>

(Commission File Number)

EMC METALS CORP.

(Exact name of registrant as specified in its charter)

British Columbia, Canada

(State or other jurisdiction of incorporation or organization)

98-1009717 (IRS Employer Identification No.)

1430 Greg Street, Suite 501, Sparks, Nevada 89431 (Address of principal executive offices) (Zip Code)

(775) 355-9500

(Registrant's telephone number, including area code)

N/A

(Former name, former address and former fiscal year, if changed since last report)

Indicate by check mark whether the registrant (1) filed all reports required to be filed by sections 13 or 15(d) of the Securities and Exchange Act of 1934 during the preceding 12 months (or for such shorter period that the registrant was required to file such reports), and (2) has been subject to such filing requirements for the past 90 days. Yes [X] No [

Indicate by check mark whether the registrant has submitted electronically and posted on its corporate Web site, if any, every Interactive Data File required to be submitted and posted pursuant to Rule 405 of Regulation S-T (\$232.405 of this chapter) during the preceding 12 months (or for such shorter period that the registrant was required to submit and post such files). Yes [X] No []

Indicate by check mark whether the registrant is a large accelerated filer, an accelerated filer, a non-accelerated filer, or a smaller reporting company. Large accelerated filer [] Accelerated filer [] Non-accelerated filed [] Smaller reporting company [X]

Indicate by check mark whether the registrant is a shell company, as defined in Rule 12b-2 of the Exchange Act. Yes [] No [X]

Indicate the number of shares outstanding of each of the registrant's classes of common stock, as of the latest practicable date: <u>As of May 5, 2014, the registrant's outstanding common stock consisted of 178,013,747</u> <u>shares.</u>

PART I. FINANCIAL INFORMATION

Item 1. Financial Statements

Item 2. Management's Discussion and Analysis of Financial Condition and Results of Operations

The following discussion of the operating results, corporate activities and financial condition of EMC Metals Corp. (hereinafter referred to as "we", "us", "EMC", or the "Company") and its subsidiaries provides an analysis of the operating and financial results between December 31, 2013 and March 31, 2014 and a comparison of the material changes in our results of operations and financial condition between the three-month period ended March 31, 2013 and the three-month period ended March 31, 2014. This discussion should be read in conjunction with Management's Discussion and Analysis of Financial Condition and Results of Operations included in our Annual Report on Form 10-K for the year ended December 31, 2013.

The interim statements have been prepared in accordance with US Generally Accepted Accounting Principles ("US GAAP") in accordance with the requirements of U.S. federal securities laws as applicable to the Company, and as permitted under applicable Canadian securities laws. The Company is a reporting company under applicable securities laws in Canada, and in July of 2011 also became a reporting issuer under U.S. federal laws. The reporting currency used in our financial statements is the United States Dollar.

The information contained within this report is current as of May 5, 2014 unless otherwise noted. Additional information relevant to the Company's activities can be found on SEDAR at <u>www.sedar.com</u>.

Technical information in this MD&A has been reviewed and approved by Willem Duyvesteyn, a Qualified Person as defined by Canadian National Instrument 43-101 ("NI 43-101"). Mr. Duyvesteyn is a director and consultant of EMC Metals.

Overview

EMC is a specialty metals and alloys company focusing on scandium and other specialty metals. The Company intends to utilize its knowhow and, in certain instances, patented technologies to maximize opportunities in scandium and other specialty metals.

The Company was formed in 2006, under the name Golden Predator Mines Inc. As part of a reorganization and spin-out of the Company's precious metals portfolio in March 2009, the Company changed its name to EMC Metals Corp. The Company currently trades on the Toronto Stock Exchange under the symbol "EMC".

In 2013, the Company sold the Springer Mining Company, a tungsten mine and mill in Imlay, Nevada. The sale of this asset allowed the Company to direct its efforts towards the development of its scandium properties.

Our focus of operations is the exploration and development of our specialty metals assets, including the Nyngan scandium deposit located in New South Wales, Australia and the Tørdal scandium/rare earth minerals deposit in Norway. Prior to January 1, 2014, the Company's principal asset was the Springer Tungsten mine and mill, held by the Springer Mining Company. On September 13, 2013, the Company signed a binding Letter of Intent to sell 100% of the Springer Mining Company entity, its assets and mineral and water rights to America Bullion Royalty Corp., for \$5 million cash. The transaction was closed on December 31, 2013.

On February 5, 2010, we entered into an Exploration Joint Venture Agreement ("JV Agreement") with Jervois Mining Limited ("Jervois") to develop the Nyngan scandium property in New South Wales, Australia, which is commonly referred to as the Nyngan Project. The JV Agreement, as amended, gave us the right to earn a 50% interest in a joint venture with Jervois, for the purpose of holding and developing the Nyngan Project. On June 22, 2012, we received notice of a lawsuit filed against the Company with regard to the achievement of certain milestones required under the JV Agreement. On February 6, 2013, we announced an agreement of an out of court settlement regarding the dispute with Jervois. The terms of the settlement transferred 100% ownership and control of the Nyngan Project to the Company in return for AUD\$2.6 million cash payments and a percentage royalty payable to Jervois on sales of product from the project. We have paid AUD\$1.2 million of the required cash payments with the remaining AUD\$1.4 million due in June 2014. We have completed metallurgical test work and are pursuing further feasibility study and development options on the Nyngan Project.

Principal Properties Review

Nyngan Scandium: On February 5, 2010, EMC entered into an Exploration Joint Venture Agreement ("JV Agreement") with Jervois Mining Limited ("Jervois") of Melbourne, Australia (ASX: JRV) to co-develop the Nyngan scandium property in New South Wales, Australia which is commonly referred to as the Nyngan Scandium

Project ("Nyngan"). The JV Agreement, as amended, gave us the right to earn a 50% interest in a joint venture with Jervois, for the purpose of holding and developing Nyngan, provided EMC did the following:

- 1. We spent a minimum of AUD\$500,000 in exploration and metallurgical test-work on the project within six months after signing, later extended to June 2011.
- 2. We delivered an independently prepared feasibility study (as defined in the JV Agreement) by February 28, 2012: and
- 3. We made a cash payment of AUD\$1,300,000 plus taxes to Jervois, within 5 business days of the delivery of the feasibility study.

EMC met the minimum spending threshold (#1) with the specified and revised 2011 timeframe, and on February 24, 2012, delivered to Jervois both the feasibility study (#2) and the final cash payment (#3), required to complete the earn-in to the JV. Feasibility study delivery included extensive discussion and presentation of results to the Jervois Board and management.

On February 27, 2012, Jervois formally rejected EMC's claim to have met the earn-in conditions specified in the JV, based on inadequacy of the feasibility study, and returning the cash payment received. The parties discussed possible resolutions to the dispute for several months until Jervois formally filed a lawsuit demanding EMC relinquish all claims to the project. EMC vigorously defended its position with respect to the JV agreement, and in February 2013 the parties reached an out of court settlement that resolved all issues in dispute.

The terms of the settlement transferred 100% ownership and control of the Nyngan Project to the Company, in return for AUD\$2.6 million in future cash payments and a sales royalty payable to Jervois. Exploration tenements formally transfer on final cash payment in 2014, but EMC secured the right to proceed with development and implementation of the project immediately. Jervois retains a production royalty on the Nyngan project of 1.7% of sales for products produced from the site for a term of 12years from first production date. A minimum annual royalty applies, based on 10 tpa scandium production.

The binding settlement entered into with Jervois brings to an end all court actions, claims and counterclaims, including claims for damages and legal and other costs. The settlement was subject to Australian FIRB approval of EMC's 100% ownership and that approval was secured on April 2, 2013.

Nyngan Project metallurgical test work has been completed and we are pursuing further feasibility study and development options.

Property Description and Location

The Nyngan scandium resource is located approximately 500 kilometers northwest of Sydney, Australia. The property consists of two exploration licenses, controlled by Jervois, which encompass over 9,000 hectares. Nyngan is classified as an Australia Property for purposes of financial statement segment information.

The scandium resource is hosted within the lateritic zone of the Gilgai Intrusion, one of several Alaskan-type mafic and ultramafic bodies which intrude Cambrian-Ordovician metasediments collectively called the Girilambone Group. The laterite zone, locally up to 40 meters thick, is layered with hematitic clay at the surface followed by limonitic clay, saprolitic clay, weathered bedrock and finally fresh bedrock. The scandium mineralization is concentrated within the hematitic, limonitic, and saprolitic zones with values up to 350 ppm scandium.

The location of the property is provided in Figure 2 below. The location of the exploration licenses that we may earn an interest in are provided in Figure 3 below.

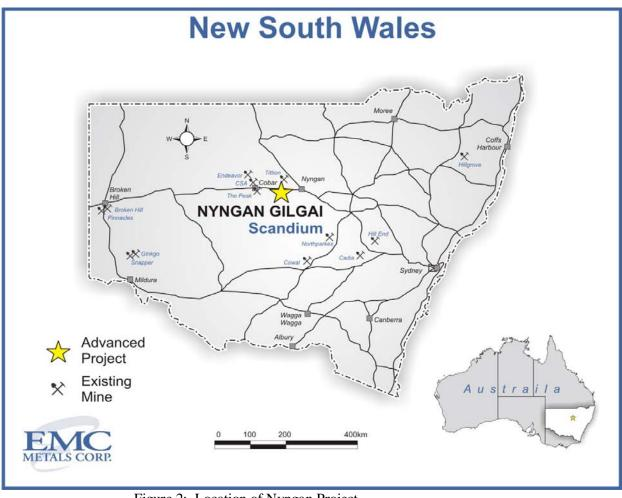


Figure 2: Location of Nyngan Project

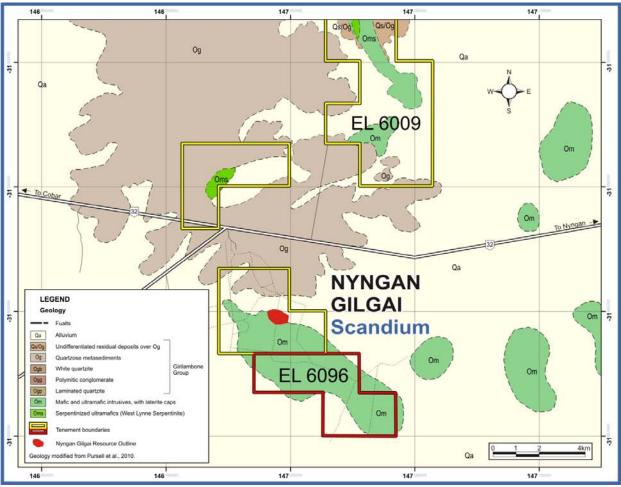


Figure 3: Location of the Exploration Licenses

Mineral Resource

In March of 2010 a NI 43-101 technical report which outlined a resources estimate on the Nyngan Scandium Project was completed. The report, titled, "*NI 43-101 Technical Report on the Nyngan Gilgai Scandium Project, Jervois Mining Limited, Nyngan, New South Wales, Australia*", was prepared by or under the supervision of Max Rangott (BSc). The resource estimate is summarized in Table 2 below.

Table 2

| Nyngan Gilgai Scandium Project Resource Estimation | | | | | | | |
|--|--|--------|-------|--------|--|--|--|
| Resource | Cut off ScTotal TonnesGrade ScOverburden | | | | | | |
| Category | (ppm) | (kt) | (ppm) | Ratio | | | |
| Measured | 100 | 2,718 | 274 | 0.81:1 | | | |
| Indicated | 100 | 9,294 | 258 | 1.40:1 | | | |
| Total | 100 | 12,012 | 261 | 1.10:1 | | | |

Current Program - Overview

In February of 2010, the Company entered into a joint venture agreement (the "JV") with Jervois Mining Limited ("Jervois") of Melbourne, Australia to develop the Nyngan scandium property. The terms of the JV require EMC to earn in to a 50% position through a two stage work program.

- 1. the first stage required EMC to spend a minimum of A\$500,000 on project exploration and metallurgical test work by mid December 2010, and
- 2. the second stage required the delivery of a feasibility study in the first quarter of 2012.

The stage I work timeframe were extended into 2011 and those first stage requirements were met during the second quarter of 2011. Second stage feasibility study work, was initiated in June 2011. To this end, we engaged SNC-Lavalin Inc. (Brisbane, Australia) to prepare a feasibility study for the partners on the economics of the project. To support process design, costing, and production level assumptions, the results of metallurgical test work done by Hazen Research Inc. together with previous test-work by the CSIRO and METCON Laboratories, were used directly by SNC-Lavalin Inc. in compiling their report.

On February 24, 2012, EMC delivered to Jervois the feasibility study for consideration of the earn-in requirement in our agreement as independently prepared by SNC-Lavalin.

No further technical work was accomplished during 2012 due to legal dispute proceedings with Jervois. Subsequent to our settlement of legal dispute with Jervois in February 2013, we are assessing near and mid-term technical work programs and project schedule. For further information on the legal dispute with Jervois, please refer to "<u>Item</u> <u>I.Business - Recent History - Nyngan Project</u>

Metallurgy Development

The first work phase of the metallurgy development program consisted of detailed metallurgical bench scale testing, and was intended to refine and enhance the Company's existing material process flow sheet to extract scandium from the resource material. This existing flow sheet, developed by Jervois and external consultants, formed the basis of a preliminary, conceptual engineering report for the processing elements of the project that was completed by Roberts & Schaefer of Salt Lake City, Utah.

The Roberts & Schaefer report included capital and operating cost estimates, based on process flow sheets and technical reports done for Jervois or EMC on various metallurgical aspects of the resource. These technical/process reports were done by METCON Laboratories of Sydney, Australia, the Commonwealth Scientific and Industrial Organization (CSIRO), Australia's national science agency, or by other research work, proprietary to or sourced by Jervois or EMC. The bulk of the process applied by Roberts & Schaefer in their Report was defined by bench scale as well as small scale pilot plant work results compiled by others, and a preliminary flow sheet complied by the CSIRO. This work was carried forward into the later metallurgical test work conducted by Hazen Research and the design work utilized in the SNC feasibility study presented to management in 2012.

Note that mineral resources that are not mineral reserves do not have demonstrated economic viability. The above estimates of capital and operating costs are a component of a number of factors required to complete a preliminary assessment of the economic viability of the project, and there is no guarantee that the company will achieve production from the resource at Nyngan.

In January 2011, EMC announced results of initial lab test work, independently prepared by Hazen Research, Inc., of Golden, Colorado, USA. These results defined general results involving conventional contained acid leach systems and suggested recoveries from resource of up to 75%. No secondary recoveries were considered in these initial bench-scale tests.

The second phase of the Hazen test work program continued through July, and involved continuous pilot plant testing of the acid leach systems, solvent extraction systems and product finish systems identified by earlier CSIRO work. The overall objectives of the test work program were to define and optimize a process or series of processes that achieves an 80% scandium recovery, lowest possible capital and operating costs, and most benign environmental impact, using standard and accepted processes.

On January 19, 2012 we announced receipt an independent metallurgical test-work report, titled "Purification of Scandium Extracted from Laterite Ore", outlining the results of a number of pilot-scale tests on Nyngan resource material, and estimated recoveries and grades of scandium oxide product. The report was independently prepared by

Hazen and is the final in a series of three phases of semi-continuous pilot plant scale test-work completed by Hazen during 2011. Work was finalized in late November.

Highlights of the 2011 Hazen semi-continuous pilot plant test-work are as follows:

- Results of conventional contained sulfuric acid bake and water leach systems, at atmospheric pressure, demonstrated scandium recoveries averaging 75%,
- Results of conventional solvent extraction ("SX") on the pregnant leach solution, demonstrated scandium recoveries exceeding 99%,
- Results on final stage precipitation of scandium oxide, focused on highest combined purity and recovery, demonstrated scandium recoveries of 97.5%, at purity levels of 97.5% Sc2O3,
- Overall recovery results were 70% to 80%, based on ore type (limonite or saprolite), and
- All process assumptions were based on standard and accepted techniques for ore preparation, leaching, solvent extraction and final product preparation.

In February, 2011 EMC announced results of a series of laboratory-scale tests investigating the production of scandium-aluminum ("Sc-Al") alloys directly from aluminum oxide and scandium oxide feed materials, prepared by the CSIRO. The overall objective of this research was to demonstrate and commercialize the production of Sc-Al master alloy using impure scandium oxide as the scandium source, potentially significantly improving the economics of scandium aluminum master alloy production.

Environmental Permitting Work

In April, 2011 EMC announced a general progress report on the project which outlined a series of environmental work steps designed to advance the Environmental Impact Study ("EIS"). Work steps included both ground and surface water assessments, along with other assessments of Aboriginal, ecology, traffic, noise and air quality matters.

All of this work has subsequently been completed, including 8 water bores with ongoing test monitoring equipment, and reports on the various other targeted assessments, without material issues in any area. An aerial photography and contour mapping program was also completed, to support the feasibility study work regarding location of site facilities.

On January 18, 2012 EMC announced that that key elements of environmental site work on the Nyngan Scandium Project have been completed and a Conceptual Project Development Plan (CPDP) submitted to the NSW, Australia state regulators. The CPDP submission forms the basis for an Environmental Impact Study ("EIS"), the foundation environmental document required for a mining permit in the state.

Specific EIS and property work, contained in the CPDP, completed by year end 2011:

- Draft ground water assessment study finalized and submitted to regulators,
- Surface water assessment results favorable, State review ongoing,
- Aboriginal heritage study finalized, no areas of significance,
- Soils study finalized, no issues, and
- Property aerial photography and contour mapping completed, location of site facilities defined.

Continuing EIS work underway:

- License applications (6), for access to groundwater as generated from property water bores have been submitted,
- Flora and fauna studies are ongoing; to-date no significant issues have arisen, and
- Traffic, noise and air quality baseline monitoring are ongoing.

The environmental work was performed under direction from R. W. Corkery & Co., (Orange, NSW, Australia), and formed part of the SNC-Lavalin Nyngan feasibility study.

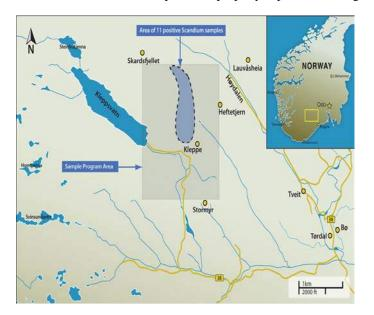
NORWAY SCANDIUM PROPERTY

During 2011 we entered into two option agreements with REE Mining AS of Norway, to obtain exploration rights to several properties in central and southern Norway. The Tørdal, Evje-Iveland and Hogtuva properties are classified as Norway Property for purposes of financial statement segment information.

Option agreements to acquire central Norway properties, Tørdal and Evje-Iveland were entered into in April 2011 and an option agreement for the Hogtuva property, located in southern Norway, was signed in September 2011. Both of these agreements were subsequently renegotiated to secure 100% ownership positions for EMC.

Tørdal and Evje-Iveland Properties, Norway

The location of the Tørdal exploration property is provided in Figure 4 below.



In April of 2011, we entered into an option agreement with REE Mining AS of Norway, pursuant to which we acquired the option to earn 100% of the outstanding common shares in the capital of a Norwegian limited liability company which holds the exploration rights to two pegmatite properties, known as the Tørdal property and the Evje-Iveland property. The properties are both prospective for a grouping of specialty metals, and rare earth elements, including scandium, yttrium, tantalum, beryllium, niobium, zirconium, titanium, lithium, nickel and tin.

Terms of the REE Option Agreement provided for a two stage earn-in option including cash payments totalling \$650,000, work commitments totalling \$250,000, and an EMC share grant of 1 million EMC shares, with payments due in October 2012 and June 2013.

On January 16, 2013 we announced a renegotiated earn-in immediately accelerating our ownership of the Tørdal exploration licenses to 100%. The renegotiated agreement canceled all outstanding cash payments (\$500,000), and all remaining work commitments, in return for payment of certain property costs and other costs totalling \$65,000 in December/January 2013, the 1 million EMC share grant, and a 1% net smelter return ("NSR") on production proceeds from the property. As part of the amended agreement, EMC relinquished all rights to the Evje-Iveland property, which were returned to REE Mining.

2012 Tørdal Field Exploration

On February 14, 2013 we announced promising results from field exploration work on the Tørdal property during the summer and fall months of 2012, focussed on scandium-bearing pegmatites. The 2012 work included independent assay results of pegmatite rock samples taken from one specific property area, and also includes an extensive pegmatite mapping program covering approximately 30 sq km. The assay results indicated the presence of high levels of scandium and various rare earth elements (REE's), including heavy rare earth elements (HREE's) in particular. Field XRF readings indicated elevated scandium content in hundreds of large and small pegmatite bodies found and mapped in the reconnaissance area.

Highlights of the results of the 2012 field exploration are as follows:

• Tørdal 2012 assays of pegmatite rocks show presence of both scandium and REE's,

- Best scandium assays exceed 1,600 ppm,
- Promising HREE assay results from pegmatites with gadolinite mineralization,
- Host rock mineralization points to higher grade scandium or HREE contents,
- 2012 summer exploration program mapped and sampled over 300 pegmatites,
- A total of 1,940 Niton XRF scandium readings were taken on whole rock samples, and
- Overall program results at Tørdal are very encouraging and warrant expanded exploration.

Assay Results of Grab Samples at Tørdal

The 2011 summer exploration program on the Tørdal property consisted of reconnaissance, surface soil sampling, and limited pegmatite mapping work in a relatively small area north of the village of Kleppe, in Southern Norway.

As a follow-on from that 2011 program, the company then returned to the same area and conducted a series of 'blasts', using small explosive charges to generate whole rock samples on select exposed pegmatites, at the locations of the best soil sample results. The exploration team planned 9 blasts and conducted 8, on 5 different pegmatite bodies, from which they assembled 23 grab samples for analysis and assay by OMAC Laboratories in Ireland. Assay results on these samples were received in Q1 2012—in time to help formulate the 2012 summer/autumn season pegmatite mapping program, conducted on a much wider area.

| | Sample Location | | Rare Earth Assay Results | | | Scandium |
|---|-----------------|-------------|--------------------------|---------|--------|----------|
| Sample | Sample | Blast | HREE | TREE | % HREE | Sc |
| Туре | ID # | ID # | ppm | ppm | | ppm |
| | TD1 | 7 | 307 | 427 | 72.0% | 38 |
| | TD2 | 7 | 142 | 204 | 69.7% | 334 |
| Whole Rock | TD3 | 3 | 104 | 138 | 75.0% | 86 |
| Samples | TD5 | 4 | 460 | 533 | 86.4% | 111 |
| Gamples | TD6 | 2 | 177 | 223 | 79.3% | 67 |
| | TD7 | 9 | 180 | 219 | 82.0% | 26 |
| | TD8 | 8 | 935 | 1,028 | 90.9% | 77 |
| | TD9 | 7 | 130 | 171 | 75.8% | 568 |
| Select | TD10 | 3 | 92 | 123 | 74.5% | 665 |
| Mica-Phase | TD11 | 9 | 159 | 191 | 82.8% | 1,459 |
| Samples | TD13 | 1 | 52 | 59 | 88.1% | 853 |
| | TD15 | 3 | 724 | 883 | 81.9% | 1,690 |
| Select | TD17 | 8 | 1,581 | 1,656 | 95.5% | 141 |
| Garnet-Phase | TD18 | 7 | 305 | 357 | 85.6% | 23 |
| Samples | TD19 | 2 | 2,443 | 2,789 | 87.6% | 246 |
| Samples | TD21 | 2 | 722 | 860 | 84.0% | 150 |
| Select | TD14 | 1 | 227,500 | 266,430 | 85.4% | 26 |
| Gadolinite- | TD22 | 3 | 162,500 | 186,480 | 87.1% | 64 |
| Phase | TD23 | location 32 | 267,400 | 313,530 | 85.3% | <1 |
| NOTE: All blast samples taken from Kleppe area (Area 1), total of 5 unique pegmatites | | | | | | |

Independent assay results on 20 of the 23 samples, covering all 5 targeted pegmatites, are shown below.

Assay results are as-reported elemental assay results from OMAC Laboratories, and are not converted to oxide equivalent (REO & Sc_2O_3). Heavy rare earth elements abbreviated "HREE"; and include Yttrium; Total rare earth elements abbreviated "TREE".

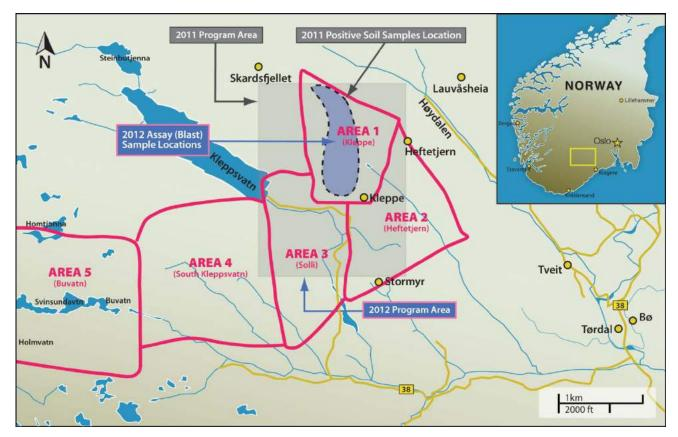
The numbered assay samples were formed either by random selection of fresh (un-weathered) whole rock material broken loose from individual pegmatite bodies, or alternatively, based on selectively collecting fresh rock material that was clearly (1) garnet-laden, (2) mica-laden, or showed clear visible (3) gadolinite mineralization. Gadolinite is a beryllium and rare earth-bearing mineral with the chemical formula [(Ce,La,Nd,Y)₂FeBe₂Si₂O₁₀]. The intent was to determine from assay results if certain visible mineralization correlated to the presence and concentrations of target elements; specifically scandium, rare earth elements (REE's), or other metals of interest and value.

The results in the assay table indicate that all of the selected pegmatites contain interesting levels of both REE's and scandium. In general, all of the pegmatites contained both target elements, while the mica phase appears to hold the higher scandium concentrations with small REE additions, and the gadolinite phase holds the highest REE concentrations and small scandium additions. The presence of garnet material in samples tended to generate

interesting but moderate values for both REE's and scandium. Assay work was designed to identify 30 specific elements, including all 16 REE elements plus scandium, and the relative concentration of heavy REE's was of particular interest. The mica and garnet grab sample materials had generally only trace levels of thorium and uranium (average <15 ppm), while the gadolinite grab sample materials had thorium levels between 2,500-5,000 ppm, and uranium levels between 500-1,300 ppm. A full table of OMAC assay results related to these 23 sample analyses is available on EMC's website at www.emcmetals.com.

Reconnaissance Results - Extended Pegmatite Mapping Program at Tørdal

Following on from the 2011 work and the 2012 assay results, EMC conducted an expanded 2012 summer work reconnaissance program at both Tørdal and Evje-Iveland, from July through October. The goals of the 2012 program were to develop detailed mapping of outcropping pegmatite fields over a much broader area than the 2011 program, while also conducting field sampling of scandium mineralization on those pegmatites using a hand-held Niton XRF Analyzer.



The 2012 program concentrated on five separate areas (approximately 30 sq km) as can be seen in the map below:

A total of 1,940 Niton XRF readings were logged on whole rock and pegmatite mineral separates, logged against individually mapped and numbered pegmatite bodies. The XRF readings ranged up to +6,000 ppm scandium (on a mineral separate), and averaged 661 ppm on 1,504 total logged readings above the instrument's 20 ppm detection limit. XRF readings focussed on scandium data collection only, although the team diligently noted the visible presence of gadolinite and amazonite mineralization.

The reader is cautioned that hand-held Niton XRF readings are not the same as laboratory assays, and are not NI 43-101 compliant with regard to estimating resource grades. However, the Company is confident that these data readings are highly useful in confirming and shaping the next stage of the exploration program on this property.

A summary of results by area is as follows:

- Area 1 (Kleppe); Mapped more than 50 pegmatite bodies. Best average XRF Sc readings from 1,000-1,500 ppm, some very large surface expressions. Gadolinite present.
- Area 2 (Heftetjern); Partially mapped more than 40 pegmatite bodies, many large surface expressions, green amazonite mineralization. Better XRF Sc readings from 500-1,500 ppm.

- Area 3 (Solli); Mapped numerous large and small pegmatites. Generally lower XRF Sc readings, ranging 300-700 ppm. Red feldspars, quartz and gadolinite mineralization present.
- Area 4 (South Kleppsvatn); Partially mapped large area containing more than 80 pegmatites, generally mica-based. Typical XRF Sc readings in the 300-900 ppm range, with some reaching 1,500 ppm Sc.
- Area 5 (Buvatn); Partially mapped, numerous pegmatite bodies, some very large. Typical XRF Sc readings in the 300-1,000 ppm range. Old feldspar quarries, amonizite mineralization present.

Similar work done at Evje-Iveland (total 180 sq km) identified several interesting target areas, but scandium readings were not sufficiently attractive when compared to results at Tørdal. These observations led to the decision to drop Evje-Iveland, as part of an amended agreement which also enabled EMC to achieve an immediate 100% earn-in on Tørdal.

The exploration results of the 2012 work program also allowed EMC to selectively reduce property holdings at Tørdal in January 2013. The property has been reduced from 140 sq km to 90 sq km, with lower ongoing exploration license holding costs as a result.

Next Steps in Norway Exploration Program

EMC's mapping and sampling work has confirmed that much of the Tørdal property is heavily populated with complex, near-surface pegmatite bodies. Based on hand-held XRF readings and mineralogy, these pegmatites show excellent promise for significant scandium enrichment, particularly within bodies containing micas, and for REE mineralization where the rare earth silicate gadolinite is present. Based on the results of 2012 exploration work, planning for future exploration work is underway.

Qualified Person and Quality Assurance/Quality Control

Sampling methods followed industry quality control standards. Mr. Kjell Nilsen, an independent geologist consultant currently employed by EMC, conducted the reconnaissance and sampling on the property. Individual whole rock grab samples were collected by hand shovel, from areas where blasted material could be seen to have come from blast points on pegmatite bodies. The assayed samples were individually bagged, sealed, logged on the grid map as to location, boxed in a container suitable for mailing, and sent by express mail to OMAC Laboratories Limited in Galway, Ireland for testing. Assay testing on the samples utilized an ICP-MS spectrometer (Inductively Coupled Plasma-Mass Spectrometry) to test for numerous elements, specifically scandium. The numerous Niton XRF (X-ray Fluorescence) readings were taken at field locations, logged and identified with individual numbered pegmatites, located on grid maps, by the field geology team. Mr. Willem Duyvesteyn, Chief Technology Officer of EMC, is the Qualified Person who is responsible for the design and conduct of the exploration program, and reviewed the program results.

Other Developments

In February 2014 the Company repaid a \$650,000 loan financing consisting of convertible debentures taken out in February 2013. The loan was secured by an interest in the assets of the Company's wholly owned subsidiary, Wolfram Jack Mining Corp. and the Company's interest in the Hogtuva and Tørdal properties in Norway.

On March 25, 2014, the Company issued 8,533,260 common shares at a value of C\$0.025 per common share for total proceeds of \$192,000.

On April 2, 2014 the Company announced that it had secured a 100% interest in an exploration license (EL 7977) covering 34.7 square kilometers in New South Wales (NSW), Australia. The license area is located approximately 24 kilometers west-southwest from EMC's Nyngan Scandium Project and approximately 36 kilometers southwest from the town of Nyngan, NSW. The license area covers part of the Honeybugle geologic complex, and will carry that name in our future references to the property. The ground was released by the prior holder, and EMC intends to explore the property for scandium and other metals.

On May 7, 2014 the company announced completion of an initial program of 30 air core (AC) drill holes at its Honeybugle property (Exploration License: EL7977) in New South Wales (NSW), Australia, targeting scandium (Sc). Results on 13 of these holes are shown in detail, in the table below. These holes suggest the potential for scandium mineralization on the property similar to the Nyngan Scandium property, also controlled by EMC, which is 24 kilometers north of Honeybugle.

Highlights of initial drilling program results:

- The highest 3-meter intercept graded 572 ppm scandium (hole EHAC 11)
- EHAC 11 also generated two additional high grade scandium intercepts, grading 510 ppm and 415 ppm, each over 3 meters,
- The program identified a 13-hole cluster which was of particular interest;
 - intercepts on these 13 holes averaged 270 ppm scandium over a total 273 meters,
 - at an average continuous thickness of 21 meters per hole,
 - representing a total of 57% (354 meters) of total initial program drilling.
- The 13 holes produced 29 individual (3-meter) intercepts over 300 ppm, representing 31% of the mineralized intercepts in the 273 meters of interest, and
- This initial 30-hole AC exploratory drill program generated a total of 620 meters of scandium drill/assay results, over approximately 1 square kilometer on the property.

The results of 13 holes in the initial drill program are as follows:

| Honeybugle 30 Hole Drill Program - April 2014 Target-Scandium | | | | | | | |
|---|-----------------------------|--------------|--------------------------|------------------------|---------------------------------|----------------------------------|--|
| Drill Hole Number | Honeybugle Drill Area | Hole Type | From (meter depth) | To (meter depth) | Intercept Length (meters) | Total Scandium Grade (ppm) | |
| EHAC 1 | Seaford | Explore (AC) | 21 | 42 | 21 | 218 | |
| | | including | 27 | 36 | 9 | 262 | |
| EHAC 2 | Seaford | Explore (AC) | 0 | 12 | 12 | 300 | |
| | | including | 0 | 9 | 9 | 333 | |
| EHAC 3 | Seaford | Explore (AC) | 3 | 12 | 9 | 295 | |
| | | including | 6 | 9 | 3 | 352 | |
| EHAC 5 | Seaford | Explore (AC) | 0 | 15 | 15 | 244 | |
| | | including | 12 | 15 | 3 | 333 | |
| EHAC 6 | Seaford | Explore (AC) | 0 | 24 | 24 | 185 | |
| | | including | 0 | 9 | 9 | 214 | |
| | | including | 18 | 24 | 6 | 214 | |
| EHAC 7 | Seaford | Explore (AC) | 9 | 51 | 42 | 225 | |
| | | including | 15 | 42 | 27 | 220 | |
| | | including | 42 | 51 | 9 | 252 | |
| EHAC 9 | Seaford | Explore (AC) | 6 | 27 | 21 | 272 | |
| | | including | 9 | 24 | 15 | 350 | |
| EHAC 10 | Seaford | Explore (AC) | 0 | 18 | 18 | 251 | |
| EHAC 11 | Seaford | Explore (AC) | 0 | 30 | 30 | 369 | |
| | | including | 9 | 15 | 6 | 461 | |
| | | including | 21 | 24 | 3 | 572 | |
| EHAC 12 | Seaford | Explore (AC) | 0 | 21 | 21 | 177 | |
| EHAC 26 | Seaford | Explore (AC) | 0 | 21 | 21 | 309 | |
| | Seaford | including | 3 | 18 | 15 | 343 | |
| EHAC 28 | Seaford | Explore (AC) | 0 | 18 | 18 | 344 | |
| | Seaford | including | 3 | 15 | 12 | 363 | |
| EHAC 29 | Seaford | Explore (AC) | 3 | 21 | 18 | 316 | |
| | | including | 9 | 18 | 9 | 396 | |
| Assumes 175 ppm cut-off grade | | | | | | | |

The Honeybugle tenement contains lateritic material common to the region, and is situated some 24 kilometers south of EMC's Nyngan Scandium Project area. The property itself is located in semi-arid broad-acre wheat farming country and is routinely planted. Farming is the largest industry in the area, although other mining activity is evident, past and present. The area had been receiving significant rainfall, which affected the areas which could be accessed with the drill rig and ultimately some of the drill hole locations.

The tenement is large, encompassing 34.7 square kilometers, and includes four (4) distinct magnetic anomalies; Seaford, Woodlong, Yarran Park and Mallee Valley, which reflect underlying mafic to ultramafic bedrock. These

areas were previously identified by groups exploring principally for platinum, nickel and cobalt in the 1980's, but scandium was of little interest. Surface soil and rock chip sampling conducted by previous license holders and EMC, on each of the four areas, did detect anomalous scandium values that are well above background levels (20-30 ppm). The previous soil sampling work on the property is what led to EMC's interest in acquiring the Honeybugle exploration tenements, and in conducting a small and targeted drill program, starting with the Seaford anomaly.

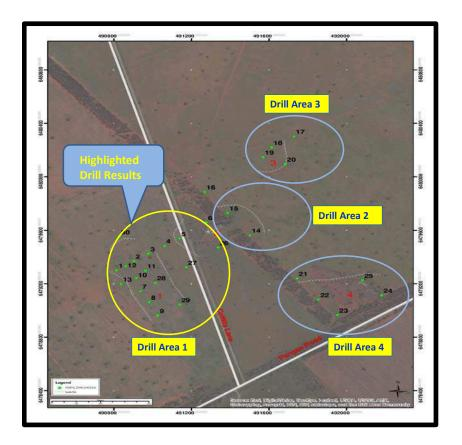
Seaford is characterised by extensive outcrops of dry, iron-rich laterites, allowing for a particularly shallow drill program. Thirty (30) air core (AC) holes on nominal 100-meter spacing were planned, over an area of approximately 1 square kilometer. Four holes were halted in under 10 meters depth, based on thin laterite beds, low scandium grades, and shallow bedrock.

The 13 holes highlighted in the table are grouped together on either side of Coffills Lane, and represent all of the drill locations where meaningful intercept thickness generated scandium grades exceeding 175 ppm. Some of these 13 holes showed significant scandium values on the immediate surface, and alternately, other holes exhibited favorable scandium grades that began at shallow depth. The highest grade Sc sample was found in a 21-24 meter interval (572 ppm), although several holes produced better than 350 ppm Sc intercepts at depths of under 9 meters. The deepest hole (EHAC 7) was drilled to 57 meters, showing good scandium grades over a 12-meter horizon (245 ppm) near the bottom of the hole, from 39 to 51 meters depth. Higher scandium grades were associated with higher iron levels. Holes were drilled to a depth where they contacted the fresh ultramafic bedrock, which generally signalled the end of any scandium enrichment zones.

The drill plan divided Seaford into four sub-areas, 1-4, as highlighted on the map below. Area 1 was relatively higher ground and therefore the least impacted by ground moisture. Consequently this dryer area received the greatest attention, although that had been the general intention in the plan. Area 1 received 17 holes, with 13 presented in detail in the table above. Areas 2-4 were each intended as step-out areas that need to be further examined in the next program. The three step-out areas did not generate results of particular note, although hole locations were not optimal due to ground conditions and access.

- Area 2 received 3 holes, 60 meters total, and generated Sc grades from 45-75 ppm,
- Area 3 received 4 holes, 87 meters total, and generated Sc grades from 47-122 ppm,
- Area 4 received 5 holes, 72 meters total, and generated Sc grades from 60-101 ppm, and
- The average depth of all of these holes was 18 meters, with the deepest 30 meters.

Figure 1: Initial Drill Program Map



This 13-hole cluster (Area 1) was noted to be in a relatively thick laterite zone which was constrained to the west by contact with metasediments, to the east by fresh ultramafic bedrock, and to some extent in the north by a poor intersection result in hole 30. Area 1 remains somewhat open to the south, with the two southern-most holes (EHAC 9 and EHAC 29) generating some of the best scandium grade intercepts in the area.

The surface and near surface mineralization at this property is an advantage, both in locating areas of interest for future exploration work, and also because of extremely low overburden ratios. This particular characteristic for the Honeybugle property is different to EMC's Nyngan property, where mineralization is typically covered by 10-20 meters of barren alluvium.

EMC takes the same interpretive view of Honeybugle that we have on our Nyngan resource, in that 100 ppm scandium values represent a good cut-off grade for targeting and ultimately for resource development. Grades between 50 and 100 ppm represent areas where weathering of the bedrock has been effective in upgrading scandium, and should garner exploration interest. Areas indicating 100 to 200 ppm scandium represent potentially attractive locations for soil sampling and targeted investigation, and areas that show 200 to 350 ppm scandium assays represent unusual concentration levels that should receive priority drill work programs.

Further drilling at Seaford is warranted, based on the results of this introductory and modest program, specifically to the north and south of the existing area 1 drill pattern, along with investigation and select drilling at the other three remaining anomalies on the property. The geologic consultants who designed the initial drill program have also recommended that a more complete sample analysis be undertaken, specifically where the 3-meter composite samples gave scandium grades \geq 80ppm. The stored bulk samples provide an opportunity to re-measure scandium grades on a 1-meter interval basis, for the same suite of elements.

Operating results-Revenues and Expenses

The Company's results reflect lower operating costs as the focus of business has turned to its scandium projects.

Summary of quarterly results

| | 2014 | 2013 | | | 2012 | | | |
|---|-----------|-------------|--------------|-----------|-----------|-------------|-------------|-------------|
| | Q1 | Q4 | Q3 | Q2 | Q1 | Q4 | Q3 | Q2 |
| Net Sales | - | - | - | - | - | - | - | - |
| Net Income (Loss) Basic and | (271,804) | (2,197,558) | (22,060,858) | (521,895) | (910,288) | (1,623,015) | (1,148,216) | (1,386,161) |
| diluted Net Income (Loss) per share | (0.00) | (0.02) | (0.13) | (0.00) | (0.01) | (0.01) | (0.01) | (0.01) |

Results of Operations for the three months ended March 31, 2014

The net loss for the quarter was \$271,804, a decrease of \$638,484 from \$910,288 in the same quarter of the prior year. Details of the individual items contributing to the increased net loss are as follows:

| Q1 2014 vs. Q1 2013 - Variance Analysis | | | | | |
|---|---|--|--|--|--|
| Item | Variance Favourable / (Unfavourable) | Explanation | | | |
| Exploration | \$254,315 | In Q1 of 2013, the Company continued to spend funds on its Nyngan operation in Australia as it moved forward in its efforts to develop this project. In Q1 of 2014, expenditures were curtailed in efforts to conserve cash. | | | |
| Interest expense | \$116,279 | The Company has reduced its debt load from one year ago with the sale of the Springer operations in the second half of 2013. The lower debt resulted in lower interest costs in the current quarter. | | | |
| Salaries and benefits | \$45,708 | In Q1 2014 the Company reduced this cost by lowering certain salaries as well as the fact that in 2013 the staff count was higher. | | | |
| Consulting | \$35,288 | Consulting in the pursuit of the Springer mine and mill sale in Q1 2013 resulted in the higher consulting costs when compared to Q1 2014. No such costs were incurred in 2014. | | | |
| General and administration | \$27,925 | Decreased G&A expenses relate to the Company's continuing efforts to reduce costs in efforts to conserve capital. | | | |
| Professional fees | \$25,800 | In Q1 2013 the Company was involved in litigation surrounding its earn-in on the Nyngan project resulting in higher costs in that period. In Q1 2014 no such additional legal costs have been incurred. | | | |
| Stock based compensation | \$19,866 | Almost all options issued have been expensed heading in to 2014 resulting in a charge of only | | | |

| Q1 2014 vs. Q1 2013 - Variance Analysis | | | | | |
|---|---|---|--|--|--|
| Item | Variance Favourable / (Unfavourable) | Explanation | | | |
| | | \$1,166 for this non-cash expense. In Q1 2013 options were issued which resulted in higher expensing costs. No options were issued in Q1 2014. | | | |
| Foreign exchange | \$3,085 | Lower overall spending in foreign currencies in the current quarter, resulted in a smaller exchange loss when compared to Q1 2013. The US dollar continued to strengthen against the Canadian and Australian dollars but because of lower dollar volumes, the impact was not as detrimental as it was one year ago. | | | |
| Travel and entertainment | \$1,580 | Q1 2014 travel expenses reflected lower activity levels when compared to Q1 2013. | | | |
| Insurance | \$733 | The Company was able to obtain better insurance rates in the current year when compared to one year ago due to fewer exploration holdings and less overall assets held. | | | |
| Amortization | \$117 | Lower amortization is reflective of the fact that the assets held in our Sparks office are declining in value. | | | |

Cash flow discussion for the three months ended March 31, 2014 compared to March 31, 2013

The cash outflow for operating activities was 93,172, a decrease of 496,248 (March 31,2013 - 589,420), due to decreased activity levels as described in the variance analysis in addition to an increase in accounts payable and the collection of accounts receivable during the period.

Cash outflows for investing activities were \$Nil (March 31, 2013 - \$Nil)

Cash inflows from financing activities decreased by \$1,107,175 to (\$458,000) (March 31, 2013 - \$649,175), reflecting the repayment of a convertible debenture of \$650,000 which was partially offset by the issuance of share capital bringing in \$192,000. In Q1 2013, the Company took out the \$650,000 convertible loan.

Financial Position

Cash

The Company's cash position decreased during the three month period by \$551,172 to \$233,903 (December 31, 2013 - \$785,075) primarily due to the repayment of a convertible debenture in the amount of \$650,000. This was partially offset by the issuance of share capital netting the Company \$192,000.

Prepaid expenses and receivables

Accounts receivable decreased by \$108,102 to \$19,308 due primarily to the receipt of cash early in January on the finalization of the Springer sale (December 31, 2013 - \$127,410).

Property, plant and equipment

Property, plant and equipment consists of office furniture and computer equipment at the Sparks, Nevada office. The decrease of \$958 to \$9,320 (December 2013 - \$10,278) is due to amortization of net fixed assets.

Mineral interests

Mineral interests remained the same at \$1,613,203 (December 31, 2013 - \$1,613,203).

Accounts Payable

Accounts Payable has increased by 62,726 to 310,339 (December 2013 – 247,613) due to a deferral of salary payments for key staff members.

Convertible Debenture

Convertible debentures decreased by \$650,000 to \$Nil (December 31, 2013 - \$650,000) due to the repayment of a convertible debenture taken out in Q1 of 2013.

Promissory notes payable

The current promissory notes payable remained at \$1,204,875 (December 31, 201 - \$1,204,875).

Capital Stock

Capital stock increased by \$192,000 to \$87,502,708 (December 31, 2013 - \$87,310,708) as a result of a stock issuance in the quarter.

Additional paid-in capital increased by \$1,166, to \$2,109,493 (December 31, 2013 - \$2,108,327) as a result of expensing of stock options.

Liquidity and Capital Resources

At March 31, 2014, the Company had a working capital of (\$1,262,003) including cash of \$233,903 as compared to a working capital of (\$1,190,003) including cash of \$785,075 at December 31, 2013.

At March 31, 2014, the Company had a total of 13,098,750 stock options exercisable between CAD\$0.05 and CAD\$0.315 that have the potential upon exercise to generate a total of \$1,493,438 in cash over the next four years. There is no assurance that these securities will be exercised.

Our major capital expenditure requirements in the next 12 months relate to certain payment requirements associated with our Nyngan project, and the maturity of certain loan facilities. Details on the loan maturity and payment to secure the Nyngan project is as follows:

- Promissory note, maturing in June 2014 \$1,204,875
- Nyngan payment due in June 2014 A\$1,400,000

We expect that these commitments will be funded by either additional debt or equity financing in the short term or restructuring certain obligations.

The Company's continued development is contingent upon its ability to raise sufficient financing both in the short and long term. There are no guarantees that additional sources of funding will be available to the Company; however, management is committed to pursuing all possible sources of financing in order to execute its business plan. The Company continues its cost cutting measures to conserve cash to meet its operational obligations.

Outstanding share data

At the date of this report, the Company has 178,013,747 issued and outstanding common shares and 13,098,750 stock options currently outstanding at a weighted average exercise price of CAD\$0.11.

Off-balance sheet arrangements

At March 31, 2014, the Company had no material off-balance sheet arrangements such as guarantee contracts, contingent interest in assets transferred to an entity, derivative instruments obligations or any obligations that trigger financing, liquidity, market or credit risk to the Company.

Transactions with related parties

Accounts payable on March 31, 2014 included \$97,000 owed to related parties. Accounts payable on December 31, 2013 included \$170,000 owed to related parties.

A total of \$350,000 from the loan financing completed on February 22, 2013, \$579,875 from the loan financing completed on June 24, 2013 and all of the \$100,000 financing completed on August 27, 2013, were funded from a combination of Directors, insiders, and independent shareholders. The Company has paid \$78,500 in interest to related parties relating to these loans.

A \$100,000 loan financing completed in 2013 was from directors and officers. The loan was repaid in full in 2013.

The loan financing completed on February 22, 2013, of which \$350,000 was contributed from directors and officers, was repaid in the three months ending March 31, 2014.

Of the \$30,000 interest expensed in the three months, \$14,375 related to a director of the Company.

During the three months ended March 31, 2013, the Company accrued expenses for consulting fees of \$25,500 payable to one of its directors. There were no such expenses incurred during the three month period ended March 31, 2014.

Proposed Transactions

There are no proposed transactions outstanding other than as disclosed.

Critical Accounting Estimates

The preparation of financial statements in conformity with generally accepted accounting policies requires management of the Company to make estimates and assumptions that affect the reported amounts of assets and liabilities at the date of the financial statements and the reported amounts of revenues and expenses during the reporting period. These estimates are based on past experience, industry trends and known commitments and events. By their nature, these estimates are subject to measurement uncertainty and the effects on the financial statements of changes in such estimates in future periods could be significant. Actual results will likely differ from those estimates.

Stock-based compensation

The Company uses the Black-Scholes option pricing model to calculate the fair value of stock options and compensatory warrants granted. This model is subject to various assumptions. The assumptions the Company makes will likely change from time to time. At the time the fair value is determined; the methodology the Company uses is based on historical information, as well as anticipated future events. The assumptions with the greatest impact on fair value are those for estimated stock volatility and for the expected life of the instrument.

Future income taxes

The Company accounts for tax consequences of the differences in the carrying amounts of assets and liabilities and their tax bases using tax rates expected to apply when these temporary differences are expected to be settled. When the future realization of income tax assets does not meet the test of being more likely than not to occur, a valuation allowance in the amount of the potential future benefit is taken and no future income tax asset is recognized. The Company has taken a valuation allowance against all such potential tax assets.

Mineral properties and exploration and development costs

The Company capitalize the costs of acquiring mineral rights at the date of acquisition. After acquisition, various factors can affect the recoverability of the capitalized costs. The Company's recoverability evaluation of our mineral properties and equipment is based on market conditions for minerals, underlying mineral resources associated with the assets and future costs that may be required for ultimate realization through mining operations or by sale. The Company is in an industry that is exposed to a number of risks and uncertainties, including exploration risk, development risk, commodity price risk, operating risk, ownership and political risk, funding and currency risk, as well as environmental risk. Bearing these risks in mind, the Company has assumed recent world commodity prices will be achievable. The Company has considered the mineral resource reports by independent engineers on the Springer and Nyngan projects in considering the recoverability of the carrying costs of the mineral properties. All of

these assumptions are potentially subject to change, out of our control, however such changes are not determinable. Accordingly, there is always the potential for a material adjustment to the value assigned to mineral properties and equipment.

Recently Adopted Accounting Policies

Accounting Standards Update 2013-05 - Foreign Currency Matters (Topic 830) - Parent's Accounting for the Cumulative Translation Adjustment upon Derecognition of Certain Subsidiaries or Groups of Assets within a Foreign Entity or of an Investment in a Foreign Entity. This standard provides guidance with respect to the treatment of the cumulative translation adjustment upon the sale of a foreign subsidiary whereby the cumulative translation adjustment are taken into net income of the parent company.

Accounting Standards Update 2013-11 - Income Taxes (Topic 740) - Presentation of an Unrecognized Tax Benefit When a Net Operating Loss Carry forward, a Similar Tax Loss, or a Tax Credit Carry forward Exists. This accounting standard deals with the treatment of tax loss carry forwards. The Company has reviewed this standard and has determined that it has little impact on the presentation of its financial statements.

Recent Accounting Pronouncements

Accounting Standards Update 2014-08 - Presentation of Financial Statements (Topic 205) and Property, Plant, and Equipment (Topic 360) Reporting Discontinued Operations and Disclosures of Disposals of Components of an Entity. This accounting pronouncement provides guidance on the treatment of Property, Plant and Equipment plus the reporting of discontinued operations and disclosure of disposals of components of an entity. The policy is effective December 15, 2014. The Company is evaluating this guidance and believes it will have little impact on the presentation of its financial statements.

Financial instruments and other risks

The Company's financial instruments consist of cash, restricted cash, receivables, accounts payable and accrued liabilities, convertible debentures and promissory notes payable. It is management's opinion that the Company is not exposed to significant interest, currency or credit risks arising from its financial instruments. The fair values of these financial instruments approximate their carrying values unless otherwise noted. The Company has its cash primarily in one commercial bank in Vancouver, British Columbia, Canada.

Risk Factors

Prior to making an investment decision investors should consider the investment risks set out below and those described elsewhere in this document, which are in addition to the usual risks associated with an investment in a business at an early stage of development. The directors of the Company consider the risks set out below to be the most significant to potential investors in the Company, but are not all of the risks associated with an investment in securities of the Company. If any of these risks materialize into actual events or circumstances or other possible additional risks and uncertainties of which the Directors are currently unaware, or which they consider not to be material in relation to the Group's business, actually occur, the Group's assets, liabilities, financial condition, results of operations (including future results of operations), business and business prospects, are likely to be materially and adversely affected. In such circumstances, the price of the Company's securities could decline and investors may lose all or part of their investment.

EMC Will Require Significant Amounts of Additional Capital in the Future

The Company has limited financial resources. The Company will continue to make substantial capital expenditures related to exploration, development and production. In particular the Company is obligated to payment if a Promissory note, maturing in June 2014, in the amount of \$1,204,875 and a payment to secure our rights in the Nyngan project due in June 2014 of \$1,400,00 Australian dollars, The Company will have further capital requirements as it proceeds to expand its present exploration activities at its mineral projects, or to take advantage of opportunities for acquisitions, joint ventures or other business opportunities that may be presented to it.

In addition, the Company may incur major unanticipated liabilities or expenses. There can be no assurance that the Company will be able to obtain necessary financing in a timely manner on commercially acceptable terms, if at all.

Volatile demand for metals and the volatile prices for metals may make it difficult or impossible for the Company to obtain debt financing or equity financing on commercially acceptable terms or at all. Failure to obtain such additional financing could result in delay or indefinite postponement of further exploration and development of its

tungsten and other mineral projects with the possible loss of the rights to such properties. If exploration or the development of any mine is delayed, such delay would have a material and adverse effect on the Company's business, financial condition and results of operation.

Stage of Development

The Company's properties are in the exploration stage and the Company does not have an operating history. Exploration and development of mineral resources involves a high degree of risk and few properties which are explored are ultimately developed into producing properties. The amounts attributed to the Company's interest in its properties as reflected in its financial statements represent acquisition and exploration expenses and should not be taken to represent realizable value. There is no assurance that the Company's exploration and development activities will result in any discoveries of commercial bodies of ore. The long-term profitability of the Company's operations will be in part directly related to the cost and success of its exploration programs, which may be affected by a number of factors such as unusual or unexpected geological formations, and other conditions. As a result of the Company's lack of operating history, it also faces many of the risks inherent in starting a new business.

Profitability of Operations

The Company is not currently operating profitably and it should be anticipated that it will operate at a loss at least until such time as production is achieved from one of the Company's properties, if production is, in fact, ever achieved. The Company has never earned a profit. Investors also cannot expect to receive any dividends on their investment in the foreseeable future.

Mineral Industries Competition is Significant

The international mineral industries are highly competitive. The Company will be competing against competitors that may be larger and better capitalized, have state support, have access to more efficient technology, and have access to reserves of mineral that are cheaper to extract and process. As such, no assurance can be given that the Company will be able to compete successfully with its industry competitors.

Fluctuations in Metal Prices

Although the Company does not hold any known mineral reserves of any kind, its future revenues, if any, are expected to be in large part derived from the future mining and sale of tungsten and other metals or interests related thereto. The prices of these commodities have fluctuated widely, particularly in recent years, and are affected by numerous factors beyond the Company's control including international economic and political conditions, expectations of inflation, international currency exchange rates, interest rates, global or regional consumption patterns, speculative activities, levels of supply and demand, increased production due to new mine developments and improved mining and production methods, availability and costs of metal substitutes, metal stock levels maintained by producers and others and inventory carrying costs. The effect of these factors on the prices of tungsten and other metals, and therefore the economic viability of the Company's operations, cannot be accurately predicted.

Depending on the price obtained for any minerals produced, the Company may determine that it is impractical to commence or continue commercial production.

EMC Metals Corp.'s Operations are Subject to Operational Risks and Hazards Inherent in the Mining Industry

The Company's business is subject to a number of inherent risks and hazards, including environmental pollution; accidents; industrial and transportation accidents, which may involve hazardous materials; labor disputes; power disruptions; catastrophic accidents; failure of plant and equipment to function correctly; the inability to obtain suitable or adequate equipment; fires; blockades or other acts of social activism; changes in the regulatory environment; impact of non-compliance with laws and regulations; natural phenomena, such as inclement weather conditions, underground floods, earthquakes, pit wall failures, ground movements, tailings, pipeline and dam failures and cave-ins; and encountering unusual or unexpected geological conditions and technical failure of mining methods.

There is no assurance that the foregoing risks and hazards will not result in damage to, or destruction of, the Company's tungsten and other mineral properties, personal injury or death, environmental damage, delays in the Company's exploration or development activities, costs, monetary losses and potential legal liability and adverse governmental action, all of which could have a material and adverse effect on the Company's future cash flows, earnings, results of operations and financial condition.

Mineral Reserve and Resource Estimates are Only Estimates and May Not Reflect the Actual Deposits or the Economic Viability of Tungsten, Scandium and/or Gold Extraction

Reserve and resource figures included for tungsten and other minerals are estimates only and no assurances can be given that the estimated levels of tungsten and other minerals will actually be produced or that the Company will receive the tungsten and other metal prices assumed in determining its reserves. Such estimates are expressions of judgment based on knowledge, mining experience, analysis of drilling and exploration results and industry practices. Estimates made at any given time may significantly change when new information becomes available or when parameters that were used for such estimates change. While the Company believes that the reserve and resource estimates are imprecise and depend, to a certain extent, upon statistical inferences which may ultimately prove unreliable. Furthermore, market price fluctuations in tungsten and other metals, as well as increased capital or production costs or reduced recovery rates, may render ore reserves containing lower grades of mineralization uneconomic and may ultimately result in a restatement of reserves. The extent to which resources may ultimately be reclassified as proven or probable reserves is dependent upon the demonstration of their profitable recovery. The evaluation of reserves or resources is always influenced by economic and technological factors, which may change over time.

Exploration, Development and Operating Risk

The exploration for and development of tungsten and other mineral properties involves significant risks which even a combination of careful evaluation, experience and knowledge may not eliminate. While the discovery of an ore body may result in substantial rewards, few properties which are explored are ultimately developed into producing mines. Major expenses may be required to locate and establish mineral reserves, to develop metallurgical processes and to construct mining and processing facilities at a particular site. Whether a mineral deposit will be commercially viable depends on a number of factors, some of which are: the particular attributes of the deposit, such as size, grade and proximity to infrastructure; metal prices, which are highly cyclical, drilling and other related costs which appear to be rising; and government regulations, including regulations relating to prices, taxes, royalties, land tenure, land use, importing and exporting of minerals and environmental protection. The exact effect of these factors cannot be accurately predicted, but the combination of these factors may result in the Company not receiving an adequate return on invested capital.

Currency Risk

The Company maintains accounts in Canadian and American currency. The Company's equity financings are sourced in Canadian dollars but for the most part it incurs its expenditures in local currencies or in US dollars. The Company's operations are subject to foreign currency fluctuations and such fluctuations may materially affect the Company's financial position and results. The Company does not engage in currency hedging activities.

Environmental Risks and Hazards

All phases of the Company's operations are subject to environmental regulation in the jurisdictions in which it operates. These regulations mandate, among other things, the maintenance of air and water quality standards and land reclamation. They also set forth limitations on the general, transportation, storage and disposal of solid and hazardous waste. Environmental legislation is evolving in a manner which will require stricter standards and enforcement, increased fines and penalties for non-compliance, more stringent environmental assessments of proposed projects and a heightened degree of responsibility for companies and their officers, directors and employees. There is no assurance that future changes in environmental regulation, if any, will not adversely affect the Company's operations. Environmental hazards may exist on the properties which are unknown to the Company at present and which have been caused by previous or existing owners or operators of the properties. Reclamation costs are uncertain and planned expenditures estimated by management may differ from the actual expenditures required.

Government Regulation

The Company's mineral exploration and planned development activities are subject to various laws governing prospecting, mining, development, production, taxes, labor standards and occupational health, mine safety, toxic substances, land use, water use, land claims of local people and other matters. Although the Company believes its exploration and development activities are currently carried out in accordance with all applicable rules and regulations, no assurance can be given that new rules and regulations will not be enacted or that existing rules and regulations will not be applied in a manner which could limit or curtail production or development.

Many of the mineral rights and interests of the Company are subject to government approvals, licenses and permits. Such approvals, licenses and permits are, as a practical matter, subject to the discretion of applicable governments or governmental officials. No assurance can be given that the Company will be successful in maintaining any or all of the various approvals, licenses and permits in full force and effect without modification or revocation. To the extent such approvals are required and not obtained, the Company may be curtailed or prohibited from continuing or proceeding with planned exploration or development of mineral properties. Failure to comply with applicable laws, regulators and permitting requirements may result in enforcement actions thereunder, including orders issued by regulatory or judicial authorities causing operations to cease or be curtailed, and may include corrective measures requiring capital expenditures, installation of additional equipment or remedial actions. Parties engaged in mining operations or in the exploration or development of mineral properties may be required to compensate those suffering loss or damage by reason of the mining activities and may have civil or criminal fines or penalties imposed for violations or applicable laws or regulations.

Amendments to current laws and regulation governing operations or more stringent implementation thereof could have a substantial impact on the Company and cause increases in exploration expenses, capital expenditures or production costs or reduction in levels of production at producing properties or require abandonment or delays in development of new mining properties.

EMC has no History of Mineral Production or Mining Operations

The Company has never had mineral producing properties. There is no assurance that commercial quantities of minerals will be discovered at the Properties or other future properties nor is there any assurance that the Company's exploration program thereon will yield positive results. Even if commercial quantities of minerals are discovered, there can be no assurance that any property of the Company will ever be brought to a stage where mineral resources can profitably be produced therefrom. Factors which may limit the ability of the Company to produce mineral resources from its properties include, but are not limited to, the spot prices of metals, availability of additional capital and financing and the nature of any mineral deposits.

The Company does not have a history of mining operations and there is no assurance that it will produce revenue, operate profitably or provide a return on investment in the future.

Future Sales of Common Shares by Existing Shareholders

Sales of a large number of Common Shares in the public markets, or the potential for such sales, could decrease the trading price of the Common Shares and could impair the Company's ability to raise capital through future sales of Common Shares. Substantially all of the Common Shares can be resold without material restriction in Canada.

No Assurance of Titles or Borders

The acquisition of the right to exploit mineral properties is a very detailed and time consuming process. There can be no guarantee that the Company has acquired title to any such surface or mineral rights or that such rights will be obtained in the future. To the extent they are obtained, titles to the Company's surface or mineral properties may be challenged or impugned and title insurance is generally not available. The Company's surface or mineral properties may be subject to prior unregistered agreements, transfers or claims and title may be affected by, among other things, undetected defects. Such third party claims could have a material adverse impact on the Company's operations.

Information Regarding Forward-Looking Statements

This Management's Discussion and Analysis of Financial Condition and Results of Operations contain certain forward-looking statements. Forward-looking statements include but are not limited to those with respect to the prices of tungsten and other metals, the estimation of mineral resources and reserves, the realization of mineral reserve estimates, the timing and amount of estimated future production, costs of production, capital expenditures, costs and timing of the development of new deposits, success of exploration activities, permitting time lines, currency fluctuations, requirements for additional capital, Government regulation of mining operations, environmental risks, unanticipated reclamation expenses, title disputes or claims and limitations on insurance coverage and the timing and possible outcome of pending litigation. In certain cases, forward-looking statements can be identified by the use of words such as "plans", "expects" or "does not expect", "is expected", "estimates", "intends", "anticipates" or "does not anticipate", or "believes" or variations of such words and phrases, or statements that certain actions, events or results "may", "could", "would", or "will" be taken, occur or be achieved. Forward-looking statements involve known and unknown risks, uncertainties and other factors which may cause the actual

results, performance or achievements of EMC to be materially different from any future results, performance or achievements expressed or implied by the forward-looking statements. Such risks and uncertainties include, among others, the actual results of current exploration activities, conclusions or economic evaluations, changes in project parameters as plans continue to be refined, possible variations in grade and or recovery rates, failure of plant, equipment or processes to operate as anticipated, accidents, labor disputes or other risks of the mining industry, delays in obtaining government approvals or financing or incompletion of development or construction activities, risks relating to the integration of acquisitions, to international operations, and to the prices of tungsten and other metals. While EMC has attempted to identify important factors that could cause actual actions, events or results to differ materially from those described in forward-looking statements, there may be other factors that cause actions, events or results not to be as anticipated, estimated or intended. There can be no assurance that forward-looking statements will prove to be accurate, as actual results and future events could differ materially from those anticipated in such statements. Accordingly, readers should not place undue reliance on forward-looking statements. EMC expressly disclaims any intention or obligation to update or revise any forward-looking statements, whether as a result of new information, future events or otherwise.

Item 3. Quantitative and Qualitative Disclosures About Market Risk

Not applicable.

Item 4. Controls and Procedures

Disclosure Controls and Procedures

At the end of the period covered by this Quarterly Report on Form 10-Q for the three months ended March 31, 2014, an evaluation was carried out under the supervision of and with the participation of the Company's management, including the Chief Executive Officer ("CEO") and Chief Financial Officer ("CFO"), of the effectiveness of the design and operation of the Company's disclosure controls and procedures (as defined in Rule 13a-15(e) and Rule 15d-15(e) under the Exchange Act). It is the responsibility of the Company's management for establishing and maintaining adequate internal control over financial reporting for the Company.

The Company took into consideration the following three characteristics common to companies of a similar size:

- The limited number of personnel in smaller companies, which constrains the Company's ability to fully segregate conflicting duties;
- The Company relies on an active Board and management with open lines of communication to maintain the effectiveness of the Company's disclosure controls and procedures; and
- The dynamic and evolving nature of smaller companies, which limits their ability to have static processes that are well-documented.

In addition, management has relied upon certain informal procedures and communication, and upon "hands-on" knowledge of senior management to maintain the effectiveness of disclosure controls and procedures.

Based on that evaluation, the CEO and the CFO have concluded that as of the end of the period covered by this report, the Company's disclosure controls and procedures are effective in ensuring that: (i) information required to be disclosed by the Company in reports that it files or submits to the SEC under the Securities Exchange Act of 1934 is recorded, processed, summarized and reported within the time periods specified in applicable rules and forms and (ii) material information required to be disclosed in our reports filed under the Securities Exchange Act of 1934 is accumulated and communicated to our management, including our CEO and CFO, as appropriate, to allow for accurate and timely decisions regarding required disclosure.

Changes in Internal Control over Financial Reporting

During the period covered by this report, there were no changes to internal control over financial reporting that materially affected or are reasonably likely to materially affect our internal control over financial reporting.

PART II - OTHER INFORMATION

Item 1. Legal Proceedings

Not applicable.

Item 6. Exhibits

- 11.1 Statement of Computation of Per Share Earnings for the Quarter Ended March 31, 2014.
- 31.1 Certification of the Principal Executive Officer, pursuant to Rule 13a-14(a) or 15d-14(a) of the U.S. Securities Exchange Act of 1934.
- 31.2 Certification of the Principal Financial Officer, pursuant to Rule 13a-14(a) or 15d-14(a) of the U.S. Securities Exchange Act of 1934.
- 32.1 Section 1350 Certification of the Principal Executive Officer.
- 32.2 Section 1350 Certification of the Principal Financial Officer.

SIGNATURES

Pursuant to the requirements of the Securities Exchange Act of 1934, the registrant has duly caused this report to be signed on its behalf by the undersigned thereunto duly authorized.

Date: May 5, 2014

EMC METALS CORP. (Registrant)

By: /s/ George Putnam George Putnam Principal Executive Officer

By: /s/ Edward Dickinson

Edward Dickinson Principal Financial Officer

Exhibit 11.1

Statement of Computation of Earnings per Share

EMC METALS CORP.

| | Three Months | Three Months |
|---|--------------------|--------------------|
| | Ended March | Ended March |
| | 31, 2014 | 31, 2013 |
| Net Income | <u>(\$271,804)</u> | <u>(\$910,288)</u> |
| Average number of common shares outstanding | 166,022,035 | 165,358,337 |
| Contingency issuable shares | 13,098,750 | 17,538,750 |
| Adjusted average shares | 179,120,785 | 182,897,087 |
| Basic and fully diluted earnings per share | 0.00 | <u>0.00</u> |